



Ohio Partnership Schools

New Coach Orientation
August 17, 2022



Getting Started

- Please rename yourself with your name, State Support Team, and districts you will be coaching.
- Use the Chat or raised hands for questions.
- Videos on!
- This session will be recorded and made available to you after today.



Let's do this together

- One 20 minute time keeper
- Ask questions
- Ask for what you need
- Draw on your past experience as a coach
- Look for points of connection with schools and your SST





Objectives

- I understand my role as a coach for district leaders in the Ohio Partnership Approach
- I know resources I can use as a coach
- I can describe the theory and Types of family engagement in the NNPS Model
- I can describe the basic responsibilities of district leaders and school action teams
- I can describe Ohio's nested system of support for the Ohio Partnership Schools
- I can describe how family engagement can be integrated into school improvement plans

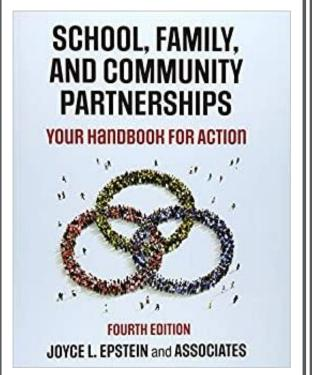
Agenda

- 1. Welcome to the Ohio NNPS Network
- 2. Why focus on family engagement and Why use this approach?
- 3. The NNPS theory and Types
- 4. The NNPS process at the school and district levels
- 5. Your role as a coach
- 6. Addressing problems of practice
- 7. Q&A











Do you have what you need?

Ohiofamiliesengage.osu.edu

A website for you!



Coaching

- What are qualities of an effective coach?
- What are tools or resources that coaches need?



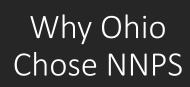
What are the benefits of family engagement?













- Evidence-based
- Flexible for learning environments
- Flexible based on each school's goals
- Implementing partnership programs and practices to engage **all** families
- Can be expanded, continuously improved, & sustained locally

Why do we promote NNPS training in Ohio?

Title 1 family engagement for districts and schools.

Ohio's Teacher, Principal, and Counselor Standards

Positive Behavior Interventions and Supports (PBIS)

PreK-12

Ohio One Needs Assessment

Why do we provide NNPS training in Ohio?

Community & Family Engagement

- 1. Collecting and analyzing data to evaluate family engagement
- 2. What are the opportunities to improve?
- 3. Which families don't have access currently?
- 4. What are transitions like for families of preschoolers? Students with disabilities?
- 5. How can improve our communication with families?
- 6. What technology barriers do our families face?

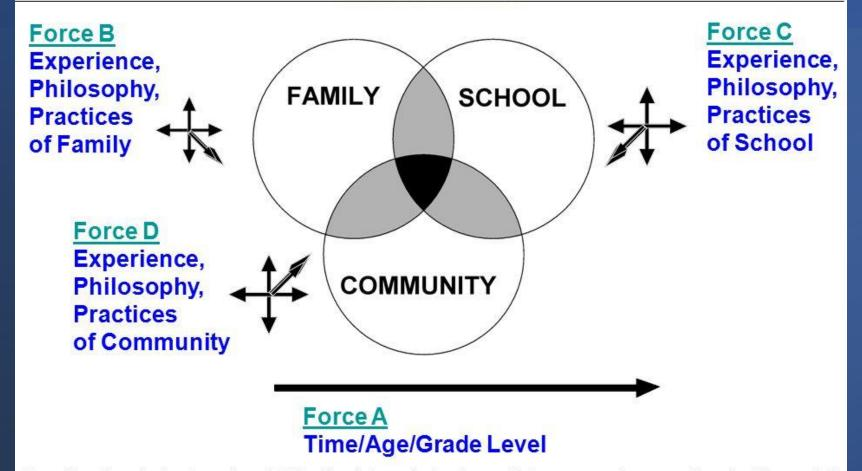
National Network @JHU

- Expertise
- Technical Assistance
- Best Practices
- National Network

Theoretical Model

OVERLAPPING SPHERES OF INFLUENCE OF FAMILY, SCHOOL, AND COMMUNITY ON CHILDREN'S LEARNING

External Structure



See Handbook chapters 4 and 5 for the Internal structure of interpersonal connections in this model.

What are your current family engagement practices in your school?



Stretch Break



Keys to School, Family, and Community Partnerships EPSTEIN's FRAMEWORK OF SIX TYPES OF INVOLVEMENT



PARENTING

Understand child development. Educators know families.



COMMUNICATING

TWO-WAY connections about school programs and children's progress.



VOLUNTEERING

At school, in class, at home, and as audiences.



LEARNING AT HOME

Connections on homework, course choices, other talents.



DECISION MAKING

All major groups represented on school committees.



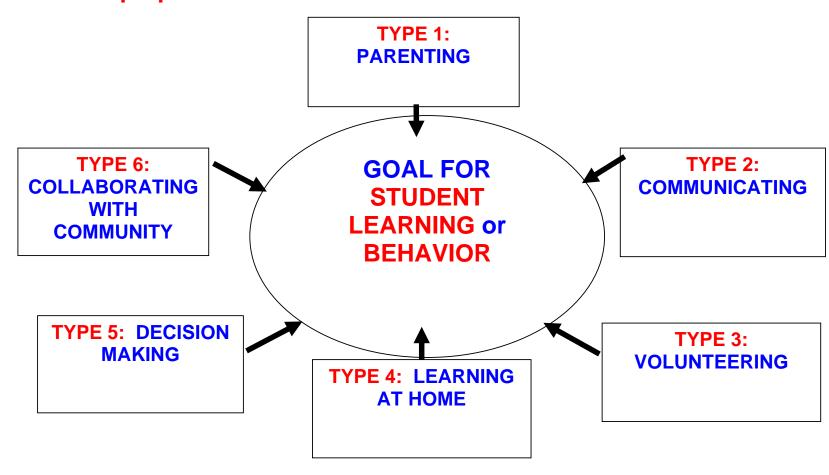
COLLABORATING WITH COMMUNITY

Resources and activities from many groups, agencies. FROM the community and FOR the community.

USE THE SIX TYPES OF INVOLVEMENT TO REACH A GOAL FOR STUDENT SUCCESS

Select a RECORDER to note your ideas.

Choose one major GOAL for STUDENT LEARNING or BEHAVIOR that is important in YOUR school. As a group, identify specific family and community involvement activities that would support that goal at your school. Be prepared to share.





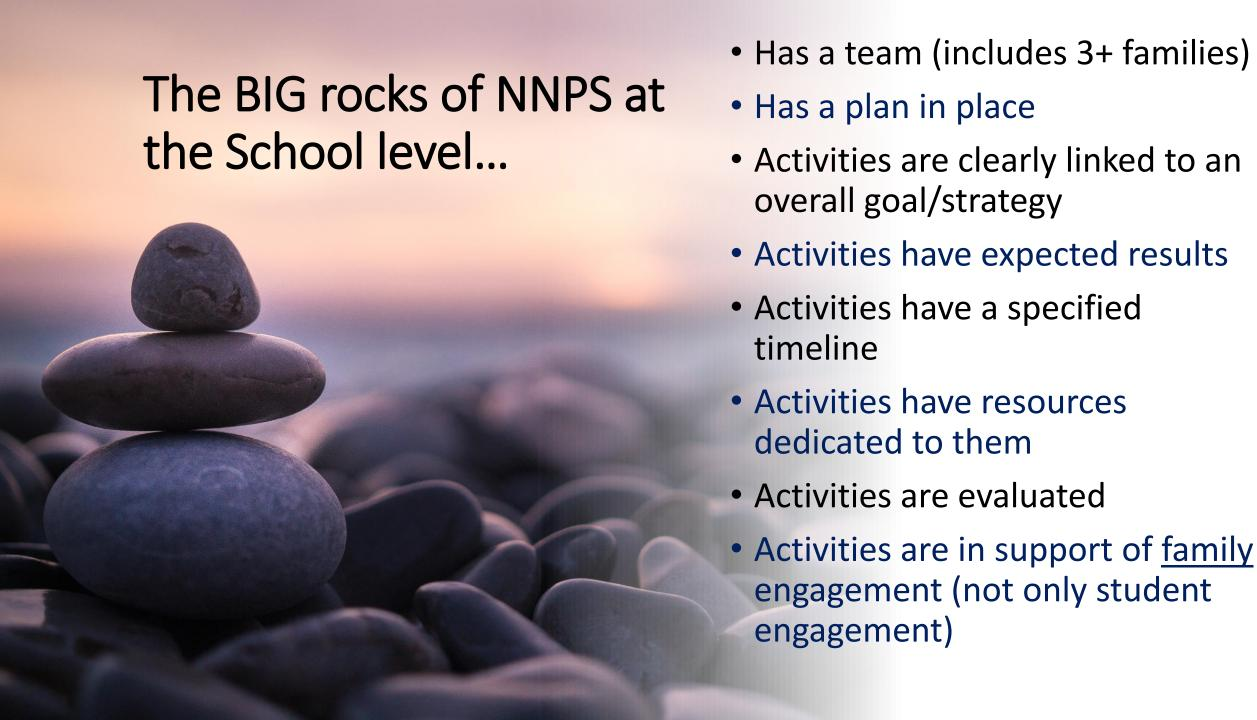
Sample School Plans

Action Teams for Partnerships









Break



DISTRICT Leaders for Partnerships have TWO Major Responsibilities

1. Conduct Leadership-Level Activities on Family and Community Engagement

2. FACILITATE each school's Action Team for Partnerships (ATP)

PARTNERSHIP PROGRAM GOALS

SSTs guide district leaders on these 2 responsibilities.

When district leaders support school teams

- School Action Teams have access to training
- Have high quality family engagement programs.
- Have more equitable outreach and support for families



District Leadership looks like...

- Write a policy
- Assign a leader
- Write a full leadership plan
- Identify a budget
- Guide ATPs
- Provide in-service education
- End of year celebration
- Select tools/products for schools
- Establish a website about partnerships
- Work with more community groups
- Support research and evaluation





CC

LE

□ Pr∈

□ Ev

Become familiar with the district plan

Mee

the

prin

Writ Part distr

developed on 10/8/2020

10/8/2020



Main <u>district level</u> supports they provided:

- Developing a Leadership Plan for Partnerships for this school year
- Presenting NNPS to other district administrators and staff

Main <u>school</u> supports they provided:

- Meeting with principals to clarify roles
- Checking in with school ATPs at least monthly
- Helping schools identify research-based family engagement practices.



- 1. Due to new COVID restrictions the district is not allowing visitors in the buildings and the district leader states, "Since we can't have families in the building, we won't be able to do family engagement activities this year."
- 2. The district leader for partnerships has taken a new position and you are meeting the new district lead for the first time.
- 3. There are two new principals for schools in the district that have been using the partnerships approach for two years.
- 4. Two schools do not have whole teams and do not have any meetings scheduled for the year.
- 5. The district leader tells you that the superintendent wants to scale up and they want your help to help introduce the Partnerships model to 5 more schools.





- Official NNPS training from Dr. Epstein
 - For District leader for partnerships, school leaders and school teams.
- Timely assistance and support as needed from:
 - The Ohio Statewide Family Engagement Center, OSU
 - National Network of Partnership Schools, JHU
- Ongoing "booster" training each year (3 mornings)
- Monthly, Colleague Connects (optional, 1 hour)
- Monthly email reminders, updates
- Participation in surveys
 - Early Action District leader, School Teams
 - Spring teacher and parents (Spring 2023)
- Submitting NNPS "Update" and renewing NNPS membership

Resources to Support Your Work























Objectives

- I understand my role as a coach for district leaders in the Ohio Partnership Approach
- I know resources I can use as a coach
- I can describe the theory and Types of family engagement in the NNPS Model
- I can describe the basic responsibilities of district leaders and school action teams
- I can describe Ohio's nested system of support for the Ohio Partnership Schools
- I can describe how family engagement can be integrated into school improvement plans

Questions?

Please complete our survey!









- Ohio Statewide Family Engagement Center
- OhioSFEC@osu.edu
- @OhioEngage
- **Ohiofamiliesengage.osu.edu**

Contents were developed as part of a grant from the US Department of Education, #84.310A, by The Ohio State University. However, the contents do not necessarily represent the policy of the US Department of Education, and you should not assume endorsement by the Federal Government. Project Officer, Beth Yeh.